# CS 20 CART





Smart Wedge

Very Large Stroke

Aluminum structure Fast & Easy to use

## Type of wedges

The CS 20 CART works only with Cassese cartridge wedges.

Cassese cartridge wedges

# **Designed for**

**Medium** Volume Retail Framer Framer **Contract Framer** 









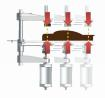
Powerful Double Action Horizontal Clamp (patented)



Self adjusting fences (patented)

# The Smart Wedge Drive System™:

only available from Cassese



Perfect Alignment:

Eliminates the need to adjust top clamp placement



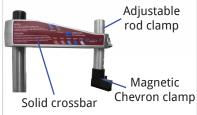
#### **Perfect Pressure:**

Eliminates the need to adjust air pressure between Hardwood and Softwood



Wide mouldings: 14cm/6" stroke







Cartridge wedges = Quick loading and change of wedge size

### Cassese cartridge wedges are...



Even stronger (thanks to Power Strip™)



Lubricated = easy stacking



Color coded = easy size identification



Glue free = No Jammings



**Eco-friendly** (Recyclable Plastic)



Cassese Pre-lubricated cartridge wedges provide constant lubrication of wedge distribution block - Unique to Cassese

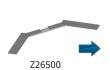
#### Included accessories













Z18065

Z1783

Z1791



Tel Fax **Email** Web

-33 (0) 1 64 42 49 71 / 73 +33 (0) 1 55 02 16 60 / 29 48 export@cassese.com www.cassese.com

